



commitment is what transforms a promise into reality











Possession Soon

Phase

1ne

Phase 2wo

Phase 3ree

**Possession Soon** 

**Under Construction** 

Phase 4our



aliquam erat volutpat. Ut wisi enim ad minim veniam, quis nostrud exerci tation. Lorem ipsum dolor sit amet, consectetuer adipiscing elit, sed diam nonummy nibh euismod tincidunt ut laoreet dolore magna aliquam erat volutpat. Ut wisi enim ad minim veniam, quis nostrud exerci tation.


















**ESTA** 



















Note: The facilities & amenities mentioned above are part of different phase/project, and will be available for use after development of respective phase/project.

### layout plan

#### Legends

- Water Cascade
- Bamboo Court
- Podium Plaza
- Entrance Water Features with Portals
- Reflexology Path
- Palm Gardens
- Central Green
- Children Play Area
- Tensile Canopies
- Sculpture Garden
- Badminton Courts
- Outdoor Gym
- Swimming Pool
- Kids Pool
- Club
- Jacuzzi
- Rain Dance Area
- Yoga/Meditation Garden
- Open Air Theater (O.A.T.)
- Open Parking



# specifications Flooring

Vitrified tiles 2'\*2' in Drawing Room, Kitchen, Study Room, and all Bedrooms. Ceramic tiles in Bathrooms and Balconies.

Wall & Ceiling Finish Finished walls & ceiling with putty and Plastic Paint in pleasing shades.

#### Kitchen

Granite working top & stainless steel sink single bowl with drain board. 2'-0' dado above the working top by ceramic tiles.

#### Toilets

Ceramic tiles on walls upto door level. White sanitary ware of reputed brand or imported.

CP fitting of reputed brand or imported.

Doors & Windows

External doors & windows Composite Metal/UPVC/aluminium powder coated. Internal door-frames Composite Metal frames/Marandi or equivalent wood frames. Internal door Skin moulded door.

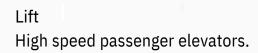




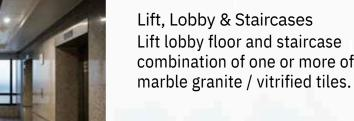
### Electricals Copper wire in PVC conduits with MC supported circuits.

Power Backup 100% DG power back-up for all common areas. Upto 100% DG power back-up available to individual flat buyer on paid basis as agreed at the time of booking.









Lift, Lobby & Staircases Lift lobby floor and staircase combination of one or more of



All specifications, designs, layout, images, conditions are only indicative and some of these can be changed at the discretion of the builder/architect/authority. These are purely conceptual and constitute no legal offerings. 1sqm = 10.764 sq. ft

All specifications, designs, layout, images, conditions are only indicative and some of these can be changed at the discretion of the builder/architect/authority. These are purely conceptual and constitute no legal offerings. 1sqm = 10.764 sq. ft

## floor plans

Carpet Area 70.78 Sqm. 761.89 Sqft.

Builtup Area 90.83 Sqm. 977.74 Sqft.

Super Area 116.13 Sqm. 1250.00 Sqft.

\_\_\_\_\_\_

3 Bedrooms + 2 Toilet 1250 Sq.Ft.



Carpet Area 69.88 Sqm. 752.20 Sqft.

Builtup Area 91.78 Sqm. 987.90 Sqft.

Super Area 117.99 Sqm. 1270.00 Sqft.

\_\_\_\_\_

3 Bedrooms + 2 Toilets 1270 Sq. Ft.



All specifications, designs, layout, images, conditions are only indicative and some of these can be changed at the discretion of the builder/architect/authority. These are purely conceptual and constitute no legal offerings. 1sqm = 10.764 sq. ft.

All specifications, designs, layout, images, conditions are only indicative and some of these can be changed at the discretion of the builder/architect/authority. These are purely conceptual and constitute no legal offerings. 1sqm = 10.764 sq. ft.

## floor plans

Carpet Area 78.26 Sqm. 842.37 Sqft.

Builtup Area 100.75 Sqm. 1084.43 Sqft.

Super Area 128.67 Sqm. 1385.00 Sqft.

-----

3 Bedrooms + 2 Toilets 1385 Sq. Ft.



85.70 Sqm. 922.51 Sqft. 111.69 Sqm. 1202.20 Sqft. BALCONY 5'-0" WIDE 146.32 Sqm. 1575.00 Sqft.



BALCONY

5'-0" WIDE

BED ROOM 10'-0"x12'-0"

3 Bedrooms + 2 Toilets 1575 Sq. Ft.

Carpet Area

Builtup Area

Super Area

Entry

All specifications, designs, layout, images, conditions are only indicative and some of these can be changed at the discretion of the builder/architect/authority. These are purely conceptual and constitute no legal offerings. 1sqm = 10.764 sq. ft.

floor plans

Carpet Area 92.62 Sqm. 996.95 Sqft.

Builtup Area 119.53 Sqm. 1286.64 Sqft.

Super Area 152.82 Sqm. 1645.00 Sqft

3 Bedrooms + 3 Toilets 1645 Sq. Ft.



All specifications, designs, layout, images, conditions are only indicative and some of these can be changed at the discretion of the builder/architect/authority. These are purely conceptual and constitute no legal offerings. 1sqm = 10.764 sq. ft.

Bedrooms +

Carpet Area 107.06 Sqm. 1152.40 Sqft.

Builtup Area 139.59 Sqm. 1502.53 Sqft.

Super Area 176.24 Sqm. 1897.00 Sqft.

\_\_\_\_\_

BALCONY 5'-0' WIDE 760 BALCONY 5'-0" WIDE BED ROOM 12'-0"x11'-0" BED ROOM 15'-6'x12'-0" BALCONY 5'-0' WIDE 11'-0'x17'-0"

3 Bedrooms + 4 Toilets (Study) 1897 Sq. Ft.

All specifications, designs, layout, images, conditions are only indicative and some of these can be changed at the discretion of the builder/architect/authority. These are purely conceptual and constitute no legal offerings. 1sqm = 10.764 sq. ft.



All specifications, designs, layout, images, conditions are only indicative and some of these can be changed at the discretion of the builder/architect/authority. These are purely conceptual and constitute no legal offerings. 1sqm = 10.764 s

map		
ES GINEERING LLEGE		
LLEGE		
RALA ESTATE 2.8.3 BHK APARTMENTS GH-04, TECHZONE-IV, G. NOIDA WEST		
Scan for Location		
or Sales enquiries		
711066049		
no legal offerings. 1sqm = 10.764 sq. ft.		